Vishay High Power Products

Standard Recovery Diodes, Generation 2 DO-5 (Stud Version), 50 A





DO-203AB (DO-5)



50PF(R)...W

FEATURES

- High surge current capability
- Designed for a wide range of applications
- Stud cathode and stud anode version
- Wire version available
- Low thermal resistance
- UL approval pending
- RoHS compliant
- Designed and qualified for multiple level

TYPICAL APPLICATIONS


- · Battery charges
- Converters
- Power supplies
- Machine tool controls
- Welding

MAJOR RATINGS AND CHARACTERISTICS					
PARAMETER	TEST CONDITIONS	VALUES	UNITS		
I _{F(AV)}		50	А		
	T _C	140	°C		
I _{F(RMS)}		78	А		
I _{FSM}	50 Hz	800	۸		
	60 Hz	830	A		
l ² t	50 Hz	3200	A ² s		
	60 Hz	2900	A-5		
V _{RRM}	Range	400 to 1200	V		
TJ		- 55 to 180	°C		

ELECTRICAL SPECIFICATIONS

VOLTAGE RATINGS					
TYPE NUMBER	VOLTAGE CODE VRRM, MAXIMUM REPETITIVE PEAK REVERSE VOLTAGE V		V _{RSM} , MAXIMUM NON-REPETITIVE PEAK REVERSE VOLTAGE V	I _{RRM} MAXIMUM AT T _J = 150 °C mA	
	40	400	500		
50PF(R)(W)	80	800	960	9	
	120	1200	1440		







50PF(R)...(W) Series

Vishay High Power Products



cts Standard Recovery Diodes, Generation 2 DO-5 (Stud Version), 50 A

FORWARD CONDUCTION						
PARAMETER	SYMBOL	TEST CONDITIONS		VALUES	UNITS	
Maximum average forward current		180° conduction, half sine wave		50	А	
at case temperature	I _{F(AV)}			140	°C	
Maximum RMS forward current	I _{F(RMS)}				78	А
Maximum peak, one-cycle forward, non-repetitive surge current		t = 10 ms	No voltage		800	A
		t = 8.3 ms	reapplied		830	
	I _{FSM}	t = 10 ms	100 % V _{RRM} reapplied	Sinusoidal half wave,	670	
		t = 8.3 ms			700	
Maximum I ² t for fusing	l ² t	t = 10 ms	No voltage		3200	A ² s
		t = 8.3 ms	reapplied		2900	
	1-1	t = 10 ms	100 % V _{RRM}		2260	
		t = 8.3 ms	reapplied		2050	
Maximum I ² √t for fusing	l²√t	t = 0.1 to 10 ms, no voltage reapplied		32 000	A²√s	
Low level value of threshold voltage	V _{F(TO)}	$(16.7 \% x \pi x I_{F(AV)} < I < \pi x I_{F(AV)}), T_J = T_J maximum$		0.77	V	
Low level value of forward slope resistance	r _f	(16.7 % x π x I _{F(AV)} < I < π x I _{F(AV)}), T _J = T _J maximum		4.30	mΩ	
Maximum forward voltage drop	V _{FM}	I_{pk} = 125 A, T_J = 25 °C, t_p = 400 µs rectangular wave		1.40	V	

THERMAL AND MECHANICAL SPECIFICATIONS					
PARAMETER	SYMBOL	TEST CONDITIONS	VALUES	UNITS	
Maximum junction operating and storage temperature range	T _J , T _{Stg}		- 55 to 180	°C	
Maximum thermal resistance, junction to case	R _{thJC}	DC operation	0.51	K/W	
Maximum thermal resistance, case to heatsink	R _{thCS}	Mounting surface, smooth, flat and greased	0.25		
		Tighting on nut ⁽¹⁾ Not lubricated threads	3.4 ^{+ 0 - 10 %} (30)	N⋅m	
Allowable mounting torque		Tighting on Hexagon ⁽²⁾ Lubricated threads	2.3 ^{+ 0 - 10 %} (20)	(lbf ⋅ in)	
Annewimete weight			15.8	g	
Approximate weight			0.56	oz.	
Case style	See dimensions - link at the end of datasheet DO-203AB		B (DO-5)		

Notes

⁽¹⁾ As general recommendation we suggest to tight on Hexagon and not on nut

⁽²⁾ Torque must be applicable only to Hexagon and not to plastic structure

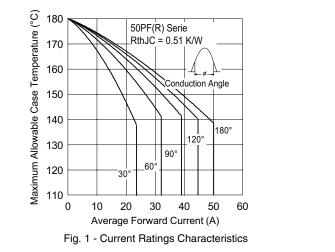


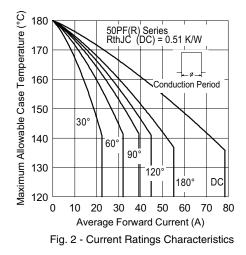
Standard Recovery Diodes, Vishay High Power Products Generation 2 DO-5 (Stud Version), 50 A

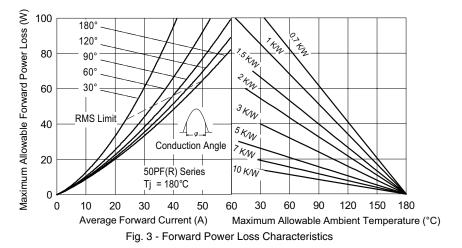
CONDUCTION ANGLE	SINUSOIDAL CONDUCTION	RECTANGULAR CONDUCTION	TEST CONDITIONS	UNITS	
180°	0.11	0.10			
120°	0.16	0.16			
90°	0.20	0.22	$T_J = T_J maximum$	K/W	
60°	0.29	0.31]		
30°	0.49	0.50			

Note

• The table above shows the increment of thermal resistance R_{thJC} when devices operate at different conduction angles than DC



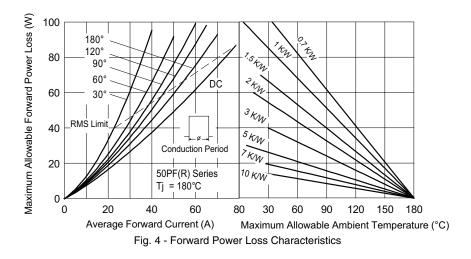


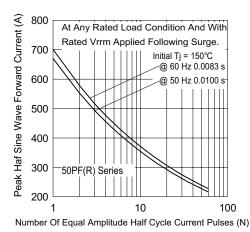


50PF(R)...(W) Series



Vishay High Power Products Standard Recovery Diodes, Generation 2 DO-5 (Stud Version), 50 A







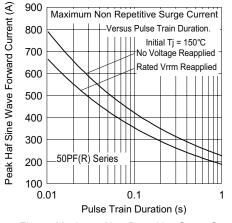


Fig. 6 - Maximum Non-Repetitive Surge Current

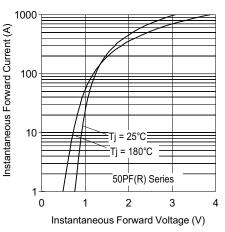
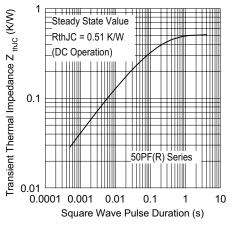


Fig. 7 - Forward Voltage Drop Characteristics

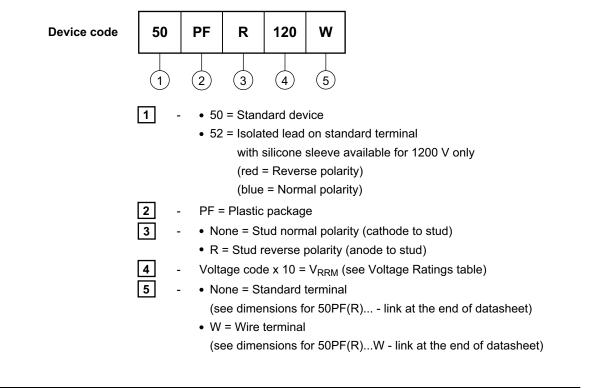






Standard Recovery Diodes, Vishay High Power Products Generation 2 DO-5 (Stud Version), 50 A

ORDERING INFORMATION TABLE



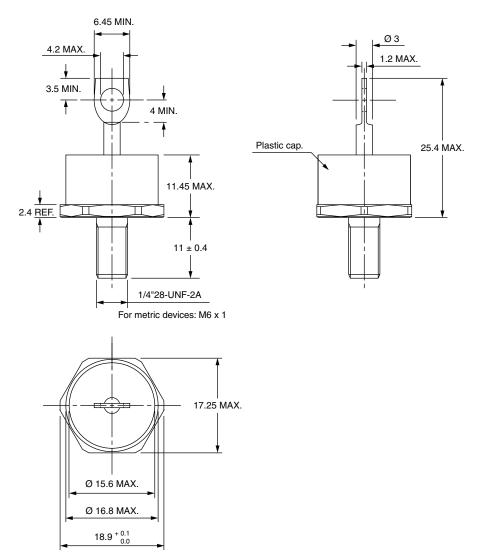
LINKS TO RELATED DOCUMENTS			
Dimensions	http://www.vishay.com/doc?95345		

Vishay Semiconductors



DO-203AB (DO-5) for 50PF(R)...(W), 80PF(R)...(W) and 95PF(R)...(W) Series

DIMENSIONS FOR 80PF(R), 50PF(R) AND 95PF(R) SERIES in millimeters



Note

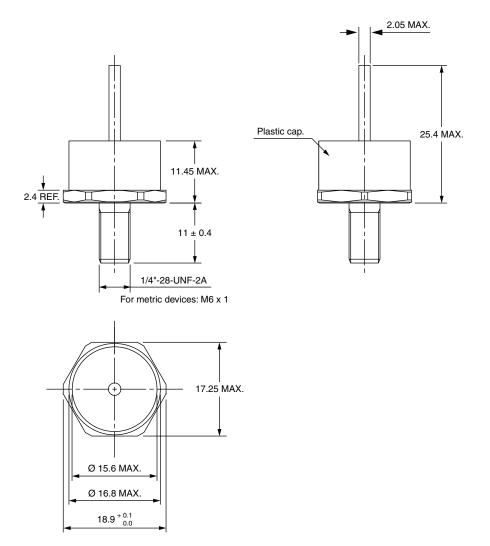
• For metric device please contact factory



Vishay Semiconductors

DO-203AB (DO-5) for 50PF(R)...(W), 80PF(R)...(W) and 95PF(R)...(W) Series

DIMENSIONS FOR 80PF(R)...(W), 50PF(R)...(W) AND 95PF(R)...(W) SERIES in millimeters



Note

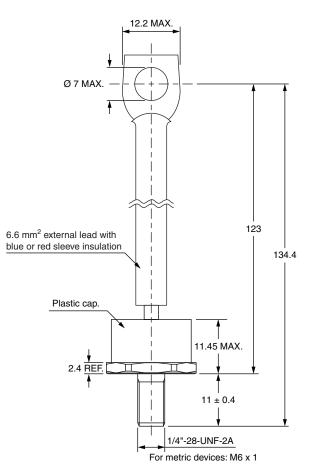
• For metric device please contact factory



DO-203AB (DO-5) for 50PF(R)...(W), 80PF(R)...(W) and 95PF(R)...(W) Series

Vishay Semiconductors

DIMENSIONS FOR 52PF(R), 82PF(R) AND 97PF(R) SERIES in millimeters



Note

• For metric device please contact factory



Vishay

Disclaimer

ALL PRODUCT, PRODUCT SPECIFICATIONS AND DATA ARE SUBJECT TO CHANGE WITHOUT NOTICE TO IMPROVE RELIABILITY, FUNCTION OR DESIGN OR OTHERWISE.

Vishay Intertechnology, Inc., its affiliates, agents, and employees, and all persons acting on its or their behalf (collectively, "Vishay"), disclaim any and all liability for any errors, inaccuracies or incompleteness contained in any datasheet or in any other disclosure relating to any product.

Vishay makes no warranty, representation or guarantee regarding the suitability of the products for any particular purpose or the continuing production of any product. To the maximum extent permitted by applicable law, Vishay disclaims (i) any and all liability arising out of the application or use of any product, (ii) any and all liability, including without limitation special, consequential or incidental damages, and (iii) any and all implied warranties, including warranties of fitness for particular purpose, non-infringement and merchantability.

Statements regarding the suitability of products for certain types of applications are based on Vishay's knowledge of typical requirements that are often placed on Vishay products in generic applications. Such statements are not binding statements about the suitability of products for a particular application. It is the customer's responsibility to validate that a particular product with the properties described in the product specification is suitable for use in a particular application. Parameters provided in datasheets and/or specifications may vary in different applications and performance may vary over time. All operating parameters, including typical parameters, must be validated for each customer application by the customer's technical experts. Product specifications do not expand or otherwise modify Vishay's terms and conditions of purchase, including but not limited to the warranty expressed therein.

Except as expressly indicated in writing, Vishay products are not designed for use in medical, life-saving, or life-sustaining applications or for any other application in which the failure of the Vishay product could result in personal injury or death. Customers using or selling Vishay products not expressly indicated for use in such applications do so at their own risk and agree to fully indemnify and hold Vishay and its distributors harmless from and against any and all claims, liabilities, expenses and damages arising or resulting in connection with such use or sale, including attorneys fees, even if such claim alleges that Vishay or its distributor was negligent regarding the design or manufacture of the part. Please contact authorized Vishay personnel to obtain written terms and conditions regarding products designed for such applications.

No license, express or implied, by estoppel or otherwise, to any intellectual property rights is granted by this document or by any conduct of Vishay. Product names and markings noted herein may be trademarks of their respective owners.

Material Category Policy

Vishay Intertechnology, Inc. hereby certifies that all its products that are identified as RoHS-Compliant fulfill the definitions and restrictions defined under Directive 2011/65/EU of The European Parliament and of the Council of June 8, 2011 on the restriction of the use of certain hazardous substances in electrical and electronic equipment (EEE) - recast, unless otherwise specified as non-compliant.

Please note that some Vishay documentation may still make reference to RoHS Directive 2002/95/EC. We confirm that all the products identified as being compliant to Directive 2002/95/EC conform to Directive 2011/65/EU.